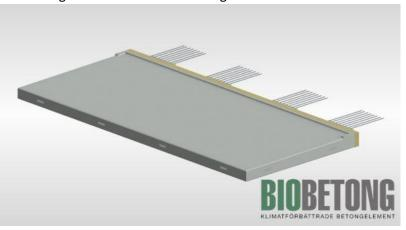




ENVIRONMENTAL PRODUCT DECLARATION

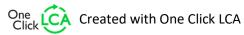
IN ACCORDANCE WITH EN 15804+A2 & ISO 14025 / ISO 21930

Prefabricated Balconies Biobetong II Heidelberg Materials Precast Abetong



EPD HUB, HUB-0654

Publishing date 25 August 2023, last updated on 25 August 2023, valid until 25 August 2028







GENERAL INFORMATION

MANUFACTURER

Manufacturer	Heidelberg Materials Precast Abetong
Address	Box 24, S-351 03 VÄXJÖ, Sweden
Contact details	in fo. precast a betong @heidelberg materials. com
Website	www.precastabetong.heidelbergmaterials.se

EPD STANDARDS, SCOPE AND VERIFICATION

Program operator	EPD Hub, hub@epdhub.com
Reference standard	EN 15804+A2:2019 and ISO 14025
PCR	EPD Hub Core PCR version 1.0, 1 Feb 2022
Sector	Construction product
Category of EPD	Sister EPD
Scope of the EPD	Cradle to gate with options, A4, and modules C1-C4, D
EPD author	Andreas Lidö, Heidelberg Materials Precast Abetong
EPD verification	Independent verification of this EPD and data, according to ISO 14025: ☐ Internal certification ☑ External verification
EPD verifier	Elisabet Amat, as an authorized verifier acting for EPD Hub Limited

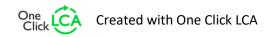
The manufacturer has the sole ownership, liability, and responsibility for the EPD. EPDs within the same product category but from different programs may not be comparable. EPDs of construction products may not be comparable if they do not comply with EN 15804 and if they are not compared in a building context.

PRODUCT

Product name	Prefabricated Balconies Biobetong II
Additional labels	Biobetong II
Product reference	-
Place of production	Falkenberg, Sweden, Kvicksund, Sweden
Period for data	Data for the calendar year 2021 is used in this study.
Averaging in EPD	No averaging
Variation in GWP-fossil for A1-A3	%

ENVIRONMENTAL DATA SUMMARY

Declared unit	1 metric ton of concrete element
Declared unit mass	1000 kg
GWP-fossil, A1-A3 (kgCO2e)	1,46E2
GWP-total, A1-A3 (kgCO2e)	1,46E2
Secondary material, inputs (%)	5,48
Secondary material, outputs (%)	80,6
Total energy use, A1-A3 (kWh)	446,0
Total water use, A1-A3 (m3e)	3,29







PRODUCT AND MANUFACTURER

ABOUT THE MANUFACTURER

Heidelberg Materials Precast Abetong is one of the leading companies for the development, manufacture and sale of concrete elements and concrete-based products. The company employs more than 500 employees and has a turnover of approximately SEK 1,3 billion per year and is part of the international building materials group Heidelberg Materials. The company's production of concrete elements and products takes place in a responsible manner in one of the six factories. The finished parts are then transported out to construction sites, where Heidelberg Materials Precast Abetong or the customer handles the assembly. Customers are found in both the construction and agriculture sectors.

PRODUCT DESCRIPTION

The product is prefabricated balconies Biobetong II consisting of aggregate, cement, blast furnace slag, reinforcement, insulation and the necessary cast-in-material (including insulated connectors) for transport and assembling. The product is mainly used in residential buildings. The product fulfils the requirements of SS-EN 13369:2018 Common rules for precast concrete products.

Biobetong is Heidelberg Materials Precast Abetongs trademark for products consisting of low carbon concrete. Biobetong II will have a GWP meeting level 2 according to "Svensk Betong vägledning utgåva 2".

Technical specifications:

Concrete strength C30/37.

Exposure classes, top surface XC4+XF3 and bottom surface XC3+XF1. Life length class up to L50 (50 years).

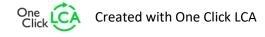
Fire class R30.

Typical dimensions are: Length of element 6,0 m. Width of element 2,4 m. Thickness at highest point of element 200 mm. Thickness of stone wool insulation 80 mm.

Further information can be found at www.precastabetong.heidelbergmaterials.se.

PRODUCT RAW MATERIAL MAIN COMPOSITION

Raw material category	Amount, mass- %	Material origin
Metals	4,3	Europe
Minerals	95,7	Sweden
Fossil materials		
Bio-based materials		







BIOGENIC CARBON CONTENT

Product's biogenic carbon content at the factory gate

Biogenic carbon content in product, kg C

Biogenic carbon content in packaging, kg C -

FUNCTIONAL UNIT AND SERVICE LIFE

Declared unit	1 metric ton of concrete element
Mass per declared unit	1000 kg
Functional unit	
Reference service life	

SUBSTANCES, REACH - VERY HIGH CONCERN

The product does not contain any REACH SVHC substances in amounts greater than 0,1 % (1000 ppm).





PRODUCT LIFE-CYCLE

SYSTEM BOUNDARY

This EPD covers the life-cycle modules listed in the following table.

	rodu			embly age			l	Jse stag	e			En	d of I	ife sta	age	Beyond the system boundaries					
A1	A2	А3	A4	A5	B1	B2	В3	B4	B5	В6	B7	C1	C2	С3	C4		D				
x	x	x	x	MND	MND	MND MND MND MND MND MND x x x									x	x					
Raw materials	Transport	Manufacturing	Transport	Assembly	Use	Maintenance	Repair	Replacement	Refurbishment	Operational energy use	Operational water use	Deconstr./demol.	Transport	Waste processing	Disposal	Reuse	Recovery	Recycling			

Modules not declared = MND. Modules not relevant = MNR.

MANUFACTURING AND PACKAGING (A1-A3)

The environmental impacts considered for the product stage cover the manufacturing of raw materials used in the production as well as packaging materials and other ancillary materials. Also, fuels used by machines, and handling of waste formed in the production processes at the manufacturing facilities are included in this stage. The study also considers the material losses occurring during the manufacturing processes as well as losses during electricity transmission.

The production of prefabricated balconies starts by manufacturing parts for the custom-made moulds. At the same time, the reinforcement is prepared by bending and cutting meshes and bars into the designed dimensions. The casting table is cleaned before the moulds are assembled. Reinforcement and cast-in-materials are mounted, form oil applied and the elements casted. As the concrete sets and reaches the right consistency, the surface treatment is applied (generally fine rolling). After curing the concrete reaches the designed demoulding strength and the

elements can be lifted to an intermediate storage area for quality control and finishing, before they are finally transported out into the storage yard ready for delivery to the construction site.

TRANSPORT AND INSTALLATION (A4-A5)

Transportation impacts occurred from final products delivery to construction site (A4) cover fuel direct exhaust emissions, environmental impacts of fuel production, as well as related infrastructure emissions.

After notification from the construction site, the elements are loaded onto lorries for transport. The transports are optimised for both efficient assembling at the construction site and reducing the number of required vehicles. Transportation impacts occurred from final products delivery to construction site (A4) cover fuel direct exhaust emissions and environmental impacts of fuel production. Average distance of transportation from production plant to building site is assumed as 100 km and the transportation method is assumed to be lorry. Transportation does not cause losses. Optional A5 module is not declared.

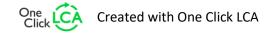
PRODUCT USE AND MAINTENANCE (B1-B7)

This EPD does not cover the use phase.

Air, soil, and water impacts during the use phase have not been studied.

PRODUCT END OF LIFE (C1-C4, D)

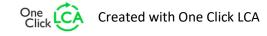
At the end-of-life, in the demolition phase 100% of the waste is assumed to be collected as separate construction waste. The demolition process consumes energy in the form of diesel fuel used by building machines (C1). The dismantled concrete elements are delivered to the nearest construction waste treatment plant (C2). At the waste treatment plant, waste that can be reused, recycled or recovered for energy is separated







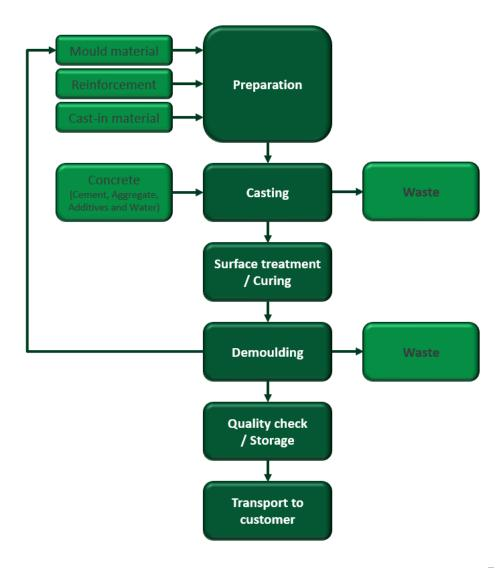
and diverted for further use (C3). Unusable materials are disposed of in a landfill (C4). Due to the recycling potential of reinforcement steel and concrete, they can be used as secondary raw material. 95% of the steel and 80% of the concrete are recycled, this avoids the use of virgin raw materials (D).

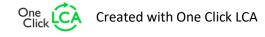






MANUFACTURING PROCESS









LIFE-CYCLE ASSESSMENT

CUT-OFF CRITERIA

The study does not exclude any modules or processes which are stated mandatory in the reference standard and the applied PCR. The study does not exclude any hazardous materials or substances. The study includes all major raw material and energy consumption. All inputs and outputs of the unit processes, for which data is available for, are included in the calculation. There is no neglected unit process more than 1% of total mass or energy flows. The module specific total neglected input and output flows also do not exceed 5% of energy usage or mass.

ALLOCATION, ESTIMATES AND ASSUMPTIONS

Allocation is required if some material, energy, and waste data cannot be measured separately for the product under investigation. All allocations are done as per the reference standards and the applied PCR. In this study, allocation has been done in the following ways:

Data type	Allocation
Raw materials	Allocated by mass or volume
Packaging materials	Not applicable
Ancillary materials	Allocated by mass or volume
Manufacturing energy and waste	Allocated by mass or volume

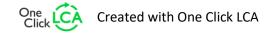
AVERAGES AND VARIABILITY

Type of average	No averaging
Averaging method	Not applicable
Variation in GWP-fossil for A1-A3	%

This EPD is product and factory specific and does not contain average calculations.

LCA SOFTWARE AND BIBLIOGRAPHY

This EPD has been created using One Click LCA EPD Generator. The LCA and EPD have been prepared according to the reference standards and ISO 14040/14044. Ecoinvent 3.6 and One Click LCA databases were used as sources of environmental data.







ENVIRONMENTAL IMPACT DATA

CORE ENVIRONMENTAL IMPACT INDICATORS - EN 15804+A2, PEF

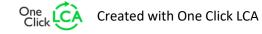
Impact category	Unit	A1	A2	А3	A1-A3	A4	A5	B1	B2	В3	B4	B5	В6	B7	C1	C2	С3	C4	D
GWP – total ¹⁾	kg CO₂e	1,35E2	4,91E0	6,31E0	1,46E2	8,71E0	MND	3,3E0	4,36E0	4,05E0	4,2E0	-2,15E1							
GWP – fossil	kg CO₂e	1,35E2	4,91E0	6,17E0	1,46E2	8,7E0	MND	3,3E0	4,35E0	4,11E0	4,2E0	-2,16E1							
GWP – biogenic	kg CO₂e	7,53E-2	2,78E-3	4,11E-2	1,19E-1	6,6E-3	MND	9,17E-4	3,3E-3	-5,96E-2	2,09E-3	3,54E-2							
GWP – LULUC	kg CO₂e	1,17E-1	1,89E-3	9,63E-2	2,15E-1	2,74E-3	MND	2,79E-4	1,37E-3	1,45E-3	3,1E-4	-7,76E-3							
Ozone depletion pot.	kg CFC-11e	4,2E-6	1,16E-6	1,9E-6	7,26E-6	2,14E-6	MND	7,12E-7	1,07E-6	8,11E-7	4,22E-7	-9,77E-7							
Acidification potential	mol H⁺e	3,85E-1	2,86E-2	1,59E-2	4,3E-1	2,8E-2	MND	3,45E-2	1,4E-2	4,47E-2	1,01E-2	-1E-1							
EP-freshwater ²⁾	kg Pe	1,14E-3	4,01E-5	7,2E-5	1,25E-3	7,39E-5	MND	1,33E-5	3,7E-5	8,5E-5	1,27E-5	-1,02E-3							
EP-marine	kg Ne	5,13E-2	6,28E-3	3,85E-3	6,14E-2	6,16E-3	MND	1,52E-2	3,08E-3	1,69E-2	3,52E-3	-2,03E-2							
EP-terrestrial	mol Ne	1,07E0	7E-2	4,43E-2	1,19E0	6,85E-2	MND	1,67E-1	3,43E-2	1,87E-1	3,87E-2	-2,37E-1							
POCP ("smog")3)	kg NMVOCe	3,35E-1	2,26E-2	1,31E-2	3,7E-1	2,69E-2	MND	4,59E-2	1,34E-2	5,15E-2	1,11E-2	-1,09E-1							
ADP-minerals & metals ⁴⁾	kg Sbe	9,13E-4	9,72E-5	1,81E-5	1,03E-3	1,55E-4	MND	5,03E-6	7,75E-5	6,3E-5	9,88E-6	-7,11E-4							
ADP-fossil resources	MJ	5,14E2	7,64E1	2,69E2	8,6E2	1,41E2	MND	4,54E1	7,07E1	5,66E1	2,87E1	-2,03E2							
Water use ⁵⁾	m³e depr.	3,96E1	2,68E-1	3,75E0	4,36E1	5,26E-1	MND	8,46E-2	2,63E-1	2,86E-1	1,34E0	-1,34E1							

¹⁾ GWP = Global Warming Potential; 2) EP = Eutrophication potential. Required characterisation method and data are in kg P-eq. Multiply by 3,07 to get PO4e; 3) POCP = Photochemical ozone formation; 4) ADP = Abiotic depletion potential; 5) EN 15804+A2 disclaimer for Abiotic depletion and Water use and optional indicators except Particulate matter and Ionizing radiation, human health. The results of these environmental impact indicators shall be used with care as the uncertainties on these results are high or as there is limited experience with the indicator.

ADDITIONAL (OPTIONAL) ENVIRONMENTAL IMPACT INDICATORS – EN 15804+A2, PEF

Impact category	Unit	A1	A2	A3	A1-A3	A4	A5	B1	B2	В3	B4	B5	В6	В7	C1	C2	С3	C4	D
Particulate matter	Incidence	5,21E-6	3,68E-7	1,57E-7	5,74E-6	7,64E-7	MND	9,14E-7	3,82E-7	4,04E-6	1,9E-7	-1,56E-6							
Ionizing radiation ⁶⁾	kBq U235e	5,8E3	3,33E-1	6,15E0	5,81E3	6,18E-1	MND	1,94E-1	3,09E-1	2,53E-1	1,17E-1	-4,02E-1							
Ecotoxicity (freshwater)	CTUe	1,02E3	5,8E1	8,1E1	1,16E3	1,08E2	MND	2,66E1	5,4E1	8,67E1	3,44E1	-6,09E2							
Human toxicity, cancer	CTUh	3,83E-7	1,75E-9	1,73E-9	3,86E-7	2,72E-9	MND	9,53E-10	1,36E-9	2,41E-9	6,3E-10	-8,96E-9							
Human tox. non-cancer	CTUh	4,46E-6	6,41E-8	3,77E-8	4,56E-6	1,23E-7	MND	2,35E-8	6,17E-8	9,45E-8	2,12E-8	2,45E-6							
SQP ⁷⁾	-	1,17E3	9,2E1	2,94E1	1,29E3	2,13E2	MND	1,16E0	1,07E2	4,72E0	4,85E1	-8,98E1							

⁶⁾ EN 15804+A2 disclaimer for Ionizing radiation, human health. This impact category deals mainly with the eventual impact of low dose ionizing radiation on human health of the nuclear fuel cycle. It does not consider effects due to possible nuclear accidents, occupational exposure nor due to radioactive waste disposal in underground facilities. Potential ionizing radiation from the soil, from radon and from some construction materials is also not measured by this indicator; 7) SQP = Land use related impacts/soil quality.







USE OF NATURAL RESOURCES

Impact category	Unit	A1	A2	А3	A1-A3	A4	A5	B1	B2	В3	B4	B5	В6	В7	C1	C2	С3	C4	D
Renew. PER as energy ⁸⁾	MJ	1,06E2	9,71E-1	7,23E1	1,79E2	1,78E0	MND	2,45E-1	8,9E-1	2,52E0	2,37E-1	-6,22E0							
Renew. PER as material	MJ	2,41E-1	0E0	0E0	2,41E-1	0E0	MND	0E0	0E0	0E0	0E0	0E0							
Total use of renew. PER	MJ	1,06E2	9,71E-1	7,23E1	1,8E2	1,78E0	MND	2,45E-1	8,9E-1	2,52E0	2,37E-1	-6,22E0							
Non-re. PER as energy	MJ	8,47E2	7,64E1	2,69E2	1,19E3	1,41E2	MND	4,54E1	7,07E1	5,66E1	2,87E1	-2,03E2							
Non-re. PER as material	MJ	9,32E0	0E0	0E0	9,32E0	0E0	MND	0E0	0E0	0E0	0E0	0E0							
Total use of non-re. PER	MJ	8,56E2	7,64E1	2,69E2	1,2E3	1,41E2	MND	4,54E1	7,07E1	5,66E1	2,87E1	-2,03E2							
Secondary materials	kg	5,48E1	0E0	1,03E-3	5,48E1	0E0	MND	0E0	0E0	0E0	0E0	7,13E0							
Renew. secondary fuels	MJ	8,87E1	0E0	0E0	8,87E1	0E0	MND	0E0	0E0	0E0	0E0	0E0							
Non-ren. secondary fuels	MJ	1,45E2	0E0	0E0	1,45E2	0E0	MND	0E0	0E0	0E0	0E0	0E0							
Use of net fresh water	m³	3,17E0	1,45E-2	1,13E-1	3,29E0	2,94E-2	MND	4,01E-3	1,47E-2	9,67E-3	3,24E-2	-1E0							

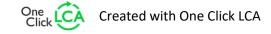
⁸⁾ PER = Primary energy resources.

END OF LIFE – WASTE

Impact category	Unit	A1	A2	А3	A1-A3	A4	A5	B1	B2	В3	B4	B5	В6	B7	C1	C2	СЗ	C4	D
Hazardous waste	kg	1,04E1	7,82E-2	1,46E-1	1,06E1	1,37E-1	MND	4,88E-2	6,87E-2	0E0	5,07E-2	-2,3E0							
Non-hazardous waste	kg	6,94E2	6,87E0	6,78E1	7,69E2	1,52E1	MND	5,22E-1	7,6E0	0E0	1,94E2	-3,99E1							
Radioactive waste	kg	5,61E-3	5,24E-4	2,76E-3	8,89E-3	9,71E-4	MND	3,18E-4	4,86E-4	0E0	1,89E-4	-3,34E-4							

END OF LIFE – OUTPUT FLOWS

Impact category	Unit	A1	A2	А3	A1-A3	A4	A5	B1	B2	В3	B4	B5	В6	B7	C1	C2	С3	C4	D
Components for re-use	kg	1,09E-3	0E0	0E0	1,09E-3	0E0	MND	0E0	0E0	0E0	0E0	0E0							
Materials for recycling	kg	0E0	0E0	0E0	0E0	0E0	MND	0E0	0E0	8,06E2	0E0	0E0							
Materials for energy rec	kg	0E0	0E0	0E0	0E0	0E0	MND	0E0	0E0	0E0	0E0	0E0							
Exported energy	MJ	0E0	0E0	0E0	0E0	0E0	MND	0E0	0E0	0E0	0E0	0E0							







VERIFICATION STATEMENT

VERIFICATION PROCESS FOR THIS EPD

This EPD has been verified in accordance with ISO 14025 by an independent, third-party verifier by reviewing results, documents and compliancy with reference standard, ISO 14025 and ISO 14040/14044, following the process and checklists of the program operator for:

- This Environmental Product Declaration
- The Life-Cycle Assessment used in this EPD
- The digital background data for this EPD

Why does verification transparency matter? Read more online This EPD has been generated by One Click LCA EPD generator, which has been verified and approved by the EPD Hub.

THIRD-PARTY VERIFICATION STATEMENT

I hereby confirm that, following detailed examination, I have not established any relevant deviations by the studied Environmental Product Declaration (EPD), its LCA and project report, in terms of the data collected and used in the LCA calculations, the way the LCA-based calculations have been carried out, the presentation of environmental data in the EPD, and other additional environmental information, as present with respect to the procedural and methodological requirements in ISO 14025:2010 and reference standard.

I confirm that the company-specific data has been examined as regards plausibility and consistency; the declaration owner is responsible for its factual integrity and legal compliance.

I confirm that I have sufficient knowledge and experience of construction products, this specific product category, the construction industry, relevant standards, and the geographical area of the EPD to carry out this verification.

I confirm my independence in my role as verifier; I have not been involved in the execution of the LCA or in the development of the declaration and have no conflicts of interest regarding this verification.

Elisabet Amat, as an authorized verifier acting for EPD Hub Limited 25.08.2023





